# spykeutils Documentation

Release 0.3.0

**Robert Pröpper** 

# **CONTENTS**

Based on the Neo framework, spykeutils is a Python library for analyzing and plotting neurophysiological data. It can be used by itself or in conjunction with Spyke Viewer, a multi-platform GUI application for navigating electrophysiological datasets.

A mailinglist for discussion and support is available at https://groups.google.com/d/forum/spyke-viewer

Contents:

CONTENTS 1

2 CONTENTS

# **REQUIREMENTS**

Spykeutils is a pure Python package and therefore easy to install. It depends on the following additional packages:

- Python >= 2.7
- neo >= 0.2.1
- scipy
- guiqwt >= 2.1.4 (Optional, for plotting)
- tables (Optional, for analysis results data management. Also known as PyTables.)
- scikit-learn (Optional, for spike sorting quality analysis using Gaussian cluster overlap.)

Please see the respective websites for instructions on how to install them if they are not present on your computer. If you use Linux, you might not have access rights to your Python package installation directory, depending on your configuration. In this case, you will have to execute all shell commands in this section with administrator privileges, e.g. by using sudo.

# DOWNLOAD AND INSTALLATION

The easiest way to get spykeutils is from the Python Package Index. If you have pip installed:

```
$ pip install spykeutils
```

Alternatively, if you have setuptools:

```
$ easy_install spykeutils
```

Users of NeuroDebian or its repositories (available for Debian and Ubuntu) can also install spykeutils using the package manager instead of pip:

```
$ sudo apt-get install python-spykeutils
```

Alternatively, you can get the latest version directly from GitHub at https://github.com/rproepp/spykeutils.

The master branch always contains the current stable version. If you want the latest development version, use the develop branch (selected by default). You can download the repository from the GitHub page or clone it using git and then install from the resulting folder:

```
$ python setup.py install
```

**CHAPTER** 

**THREE** 

# **USAGE**

For the most part, spykeutils is a collection of functions that work on Neo objects. Many functions also take quantities as parameters. Therefore, make sure to get an overview of neo and quantities before using spykeutils. Once you are familiar with these packages, have a look at the *Examples* or head to the *API reference* to browse the contents of spykeutils.

8 Chapter 3. Usage

**CHAPTER** 

**FOUR** 

# **EXAMPLES**

These examples demonstrate the usage of some functions in spykeutils. This includes the creation of a small Neo object hierarchy with toy data.

# 4.1 Creating the sample data

The functions in spykeutils work on electrophysiological data that is represented in Neo object hierarchies. Usually, you would load these objects from a file, but for the purpose of this demonstration we will manually create an object hierarchy to illustrate their structure. Note that most functions in spykeutils will also work with separate Neo data objects that are not contained in a complete hierarchy. First, we import the modules we will use:

```
>>> import quantities as pq
>>> import neo
>>> import scipy as sp
>>> import spykeutils.spike_train_generation as stg
```

We start with some container objects: two segments that represent trials and three units (representing neurons) that produced the spike trains:

```
>>> segments = [neo.Segment('Trial 1'), neo.Segment('Trial 2')]
>>> units = []
>>> units.append(neo.Unit('Regular intervals'))
>>> units.append(neo.Unit('Homogeneous Poisson'))
>>> units.append(neo.Unit('Modulated Poisson'))
```

We create some spike trains from regular intervals, a homogeneous Poisson process and a modulated Poisson process:

```
>>> trains = []
>>> trains.append(neo.SpikeTrain(sp.linspace(0, 10, 40) * pq.s, 10 * pq.s))
>>> trains.append(neo.SpikeTrain(sp.linspace(0, 10, 60) * pq.s, 10 * pq.s))
>>> trains.append(stg.gen_homogeneous_poisson(5 * pq.Hz, t_stop=10 * pq.s))
>>> trains.append(stg.gen_homogeneous_poisson(7 * pq.Hz, t_stop=10 * pq.s))
>>> modulation = lambda t: sp.sin(3 * sp.pi * t / 10.0 / pq.s) / 2.0 + 0.5
>>> trains.append(stg.gen_inhomogeneous_poisson(modulation, 10 * pq.Hz, t_stop=10*pq.s))
>>> trains.append(stg.gen_inhomogeneous_poisson(modulation, 10 * pq.Hz, t_stop=10*pq.s))
```

Next, we create analog signals using the spike trains. First, we convolve all spike times with a mock spike waveform.

Now we add Gaussian noise and create four signals in each segment:

```
>>> for i in range(8):
...     sig = train_waves[i%2] + 0.2 * sp.randn(train_waves[i%2].shape[0])
...     signal = neo.AnalogSignal(sig * pq.uV, sampling_rate=16 * pq.kHz)
...     signal.segment = segments[i%2]
...     segments[i%2].analogsignals.append(signal)
```

Now we create the relationships between the spike trains and container objects. Each unit has two spike trains, one in each segment:

Now that our sample data is ready, we will use some of the function from spykeutils to analyze it.

# 4.2 PSTH and ISI

histogram from spike To create a peri stimulus time our trains. call spykeutils.rate estimation.psth(). This function can create multiple PSTHs and takes a dicionary of lists of spike trains. Since our spike trains were generated by three units, we will create three histograms, one for each unit:

```
>>> import spykeutils.rate_estimation
>>> st_dict = {}
>>> st_dict[units[0]] = units[0].spiketrains
>>> st_dict[units[1]] = units[1].spiketrains
>>> st_dict[units[2]] = units[2].spiketrains
>>> spykeutils.rate_estimation.psth(st_dict, 400 * pq.ms)[0]
{<neo.core.unit.Unit object at 0x...>: array([ 6.25, 5. , 5. , 5. , 3.75, ...
```

spykeutils.rate\_estimation.psth() returns two values: A dictionary with the resulting histograms and a Quantity 1D with the bin edges.

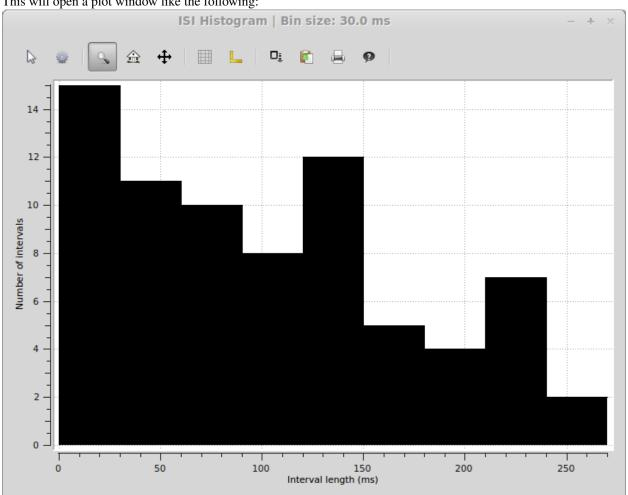
If guiqwt is installed, we can also use the <code>spykeutils.plot</code> package to create a PSTH plot from our data (in this case we want a bar histogram and therefore only use spike trains from one unit):

```
>>> import spykeutils.plot
>>> spykeutils.plot.psth({units[2]: units[2].spiketrains}, bin_size=400 * pq.ms, bar_plot=True)
```

Similarily, we can create an interspike interval histogram plot with:

>>> spykeutils.plot.isi({units[2]: units[2].spiketrains}, bin\_size=30 \* pq.ms, cut\_off=300 \* pq.ms, l





# 4.3 Spike Density Estimation

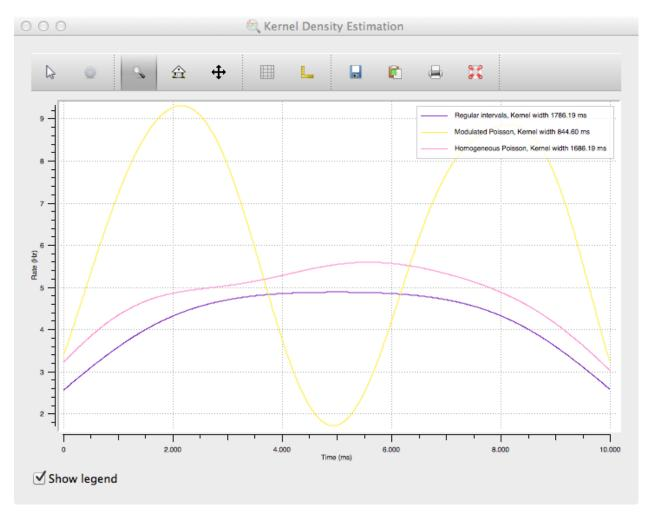
Similar to a PSTH, a spike density estimation gives an esimate of the instantaneous firing rate. Instead of binning, it is based on a kernel convolution which results in a smoother estimate. Creating and SDE with spykeutils works very similar to creating a PSTH. Instead of manually choosing the size of the Gaussian kernel, spykeutils.rate\_estimation.spike\_density\_estimation() also supports finding the optimal kernel size automatically for each unit:

```
>>> kernel_sizes = sp.logspace(2, 3.3, 100) * pq.ms
>>> spykeutils.rate_estimation.spike_density_estimation(st_dict, optimize_steps=kernel_sizes)[0]
{<neo.core.unit.Unit object at 0x...>: array([ ...
```

As with the PSTH, there is also a plot function for creating a spike density estimation. Here, we use both units because the function produces a line plot where both units can be shown at the same time:

```
>>> spykeutils.plot.sde(st_dict, maximum_kernel=3000*pq.ms, optimize_steps=100)
```

The resulting plot will look like the following:

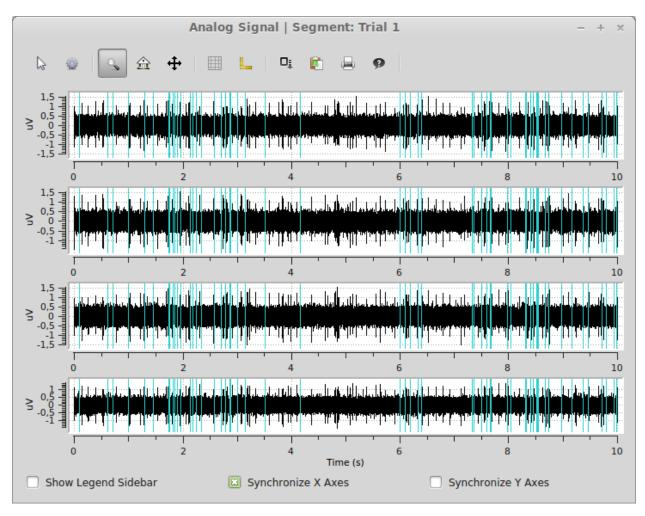


While spike density estimations are preferable to PSTHs in many cases, the picture also shows an important weakness: The estimation will generally be too low on margins. The areas where this happens become larger with kernel size, which is clearly visible from the rounded shape of the purple and pink curves (which should be flat because of the constant rate of the spike trains) with their very large kernel size.

# 4.4 Signal Plot

As a final example, we will again use the spykeutils.plot package to create a plot of the signals we created. This plot will also display the spike timings one of our spike trains.

>>> spykeutils.plot.signals(segments[0].analogsignals, spike\_trains=[segments[0].spiketrains[2]], sho



The plot shows all four signals from the first segments as well as the spike times of the inhomogeneous poisson process in the same segment.

4.4. Signal Plot

# API REFERENCE

# 5.1 spykeutils package

# class SpykeException

Exception thrown when a function in spykeutils encounters a problem that is not covered by standard exceptions.

When using Spyke Viewer, these exceptions will be caught and shown in the GUI, while general exceptions will not be caught (and therefore be visible in the console) for easier debugging.

# 5.1.1 conversions Module

# analog\_signal\_array\_to\_analog\_signals (signal\_array)

Return a list of analog signals for an analog signal array.

If signal\_array is attached to a recording channel group with exactly is many channels as there are channels in signal\_array, each created signal will be assigned the corresponding channel. If the attached recording channel group has only one recording channel, all created signals will be assigned to this channel. In all other cases, the created signal will not have a reference to a recording channel.

Note that while the created signals may have references to a segment and channels, the relationships in the other direction are not automatically created (the signals are not attached to the recording channel or segment). Other properties like annotations are not copied or referenced in the created analog signals.

**Parameters signal\_array** (neo.core.AnalogSignalArray) – An analog signal array from which the neo.core.AnalogSignal objects are constructed.

**Returns** A list of analog signals, one for every channel in signal\_array.

Return type list

# epoch\_array\_to\_epochs (epoch\_array)

Return a list of epochs for an epoch array.

Note that while the created epochs may have references to a segment, the relationships in the other direction are not automatically created (the events are not attached to the segment). Other properties like annotations are not copied or referenced in the created epochs.

**Parameters epoch\_array** (neo.core.EpochArray) – A period array from which the Epoch objects are constructed.

**Returns** A list of events, one for of the events in epoch\_array.

Return type list

```
event_array_to_events (event_array)
```

Return a list of events for an event array.

Note that while the created events may have references to a segment, the relationships in the other direction are not automatically created (the events are not attached to the segment). Other properties like annotations are not copied or referenced in the created events.

**Parameters event\_array** (neo.core.EventArray) – An event array from which the Event objects are constructed.

**Returns** A list of events, one for of the events in event\_array.

Return type list

```
spike_train_to_spikes (spike_train, include_waveforms=True)
```

Return a list of spikes for a spike train.

Note that while the created spikes have references to the same segment and unit as the spike train, the relationships in the other direction are not automatically created (the spikes are not attached to the unit or segment). Other properties like annotations are not copied or referenced in the created spikes.

#### **Parameters**

- spike\_train (neo.core.SpikeTrain) A spike train from which the neo.core.Spike objects are constructed.
- **include\_waveforms** (*bool*) Determines if the waveforms property is converted to the spike waveforms. If waveforms is None, this parameter has no effect.

**Returns** A list of neo.core.Spike objects, one for every spike in spike\_train.

Return type list

```
spikes_to_spike_train (spikes, include_waveforms=True)
```

Return a spike train for a list of spikes.

All spikes must have an identical left sweep, the same unit and the same segment, otherwise a SpykeException is raised.

Note that while the created spike train has references to the same segment and unit as the spikes, the relationships in the other direction are not automatically created (the spike train is not attached to the unit or segment). Other properties like annotations are not copied or referenced in the created spike train.

#### **Parameters**

- spikes (sequence) A sequence of neo.core.Spike objects from which the spike train is constructed.
- include\_waveforms (bool) Determines if the waveforms from the spike objects are used to fill the waveforms property of the resulting spike train. If True, all spikes need a waveform property with the same shape or a SpykeException is raised (or the waveform property needs to be None for all spikes).

Returns All elements of spikes as spike train.

Return type neo.core.SpikeTrain

# 5.1.2 correlations Module

```
correlogram (trains, bin_size, max_lag=array(500.0) * ms, border_correction=True, unit=UnitTime('millisecond', 0.001 * s, 'ms'), progress=None)

Return (cross-)correlograms from a dictionary of spike train lists for different units.
```

# **Parameters**

- trains (dict) Dictionary of neo.core.SpikeTrain lists.
- **bin\_size** (*Quantity scalar*) Bin size (time).
- max\_lag (Quantity scalar) Cut off (end time of calculated correlogram).
- **border\_correction** (*bool*) Apply correction for less data at higher timelags. Not perfect for bin\_size != 1\*"unit", especially with large max\_lag compared to length of spike trains.
- **unit** (*Quantity*) Unit of X-Axis.
- **progress** (spykeutils.progress\_indicator.ProgressIndicator) A ProgressIndicator object for the operation.

#### Returns

Two values:

- An ordered dictionary indexed with the indices of trains of ordered dictionaries indexed with the same indices. Entries of the inner dictionaries are the resulting (cross-)correlograms as numpy arrays. All crosscorrelograms can be indexed in two different ways: c[index1][index2] and c[index2][index1].
- The bins used for the correlogram calculation.

Return type dict, Quantity 1D

# 5.1.3 progress\_indicator Module

# exception CancelException

Bases: exceptions.Exception

This is raised when a user cancels a progress process. It is used by ProgressIndicator and its descendants.

# class ProgressIndicator

Bases: object

Base class for classes indicating progress of a long operation.

This class does not implement any of the methods and can be used as a dummy if no progress indication is needed.

```
begin (title='')
```

Signal that the operation starts.

**Parameters title** (*string*) – The name of the whole operation.

### done()

Signal that the operation is done.

```
set_status (new_status)
```

Set status description.

**Parameters new\_status** (*string*) – A description of the current status.

```
set ticks(ticks)
```

Set the required number of ticks before the operation is done.

**Parameters ticks** (*int*) – The number of steps that the operation will take.

```
step (num_steps=1)
```

Signal that one or more steps of the operation were completed.

**Parameters num\_steps** (*int*) – The number of steps that have been completed.

#### ignores cancel(function)

Decorator for functions that should ignore a raised CancelException and just return nothing in this case

# 5.1.4 rate estimation Module

# aligned\_spike\_trains (trains, events, copy=True)

Return a list of spike trains aligned to an event (the event will be time 0 on the returned trains).

### **Parameters**

- trains (list) A list of neo.core.SpikeTrain objects.
- events (*dict*) A dictionary of Event objects, indexed by segment. These events (in case of lists, always the first element in the list) will be used to align the spike trains and will be at time 0 for the aligned spike trains.
- **copy** (*bool*) Determines if aligned copies of the original spike trains will be returned. If not, every spike train needs exactly one corresponding event, otherwise a ValueError will be raised. Otherwise, entries with no event will be ignored.

# binned spike trains (trains, bin size, start=array(0.0) \* ms, stop=None)

Return dictionary of binned rates for a dictionary of spike train lists. Deprecated since version 0.3.0. Use tools.bin spike trains() instead.

#### **Parameters**

- trains (dict) A dictionary of neo.core.SpikeTrain lists.
- **bin\_size** (*Quantity scalar*) The desired bin size (as a time quantity).
- **stop** (*Quantity scalar*) The desired time for the end of the last bin. It will be recalculated if there are spike trains which end earlier than this time.

**Returns** A dictionary (with the same indices as trains) of lists of spike train counts and the bin borders.

Return type dict, Quantity 1D

# collapsed\_spike\_trains (trains)

Return a superposition of a list of spike trains.

Parameters trains (iterable) - A list of neo.core.SpikeTrain objects

**Returns** A spike train object containing all spikes of the given spike trains.

Return type neo.core.SpikeTrain

# gauss\_kernel (x, kernel\_size)

Deprecated since version 0.3.0.

### minimum\_spike\_train\_interval(trains)

Computes the maximum starting time and minimum end time that all given spike trains share. This yields the shortest interval shared by all spike trains. Deprecated since version 0.3.0. Use tools.minimum\_spike\_train\_interval() instead.

Parameters trains (dict) - A dictionary of sequences of neo.core.SpikeTrain objects.

**Returns** Maximum shared start time and minimum shared stop time.

Return type Quantity scalar, Quantity scalar

#### optimal gauss kernel size (train, optimize steps, progress=None)

Return the optimal kernel size for a spike density estimation of a spike train for a gaussian kernel. This function takes a single spike train, which can be a superposition of multiple spike trains (created with collapsed\_spike\_trains()) that should be included in a spike density estimation.

Implements the algorithm from (Shimazaki, Shinomoto. Journal of Computational Neuroscience. 2010).

#### **Parameters**

- train (neo.core.SpikeTrain) The spike train for which the kernel size should be optimized.
- **optimize\_steps** (*Quantity 1D*) Array of kernel sizes to try (the best of these sizes will be returned).
- **progress** (spykeutils.progress\_indicator.ProgressIndicator) Set this parameter to report progress. Will be advanced by len(optimize\_steps) steps.

**Returns** Best of the given kernel sizes

Return type Quantity scalar

**psth** (*trains*, *bin\_size*,  $rate\_correction=True$ , start=array(0.0)\*ms, stop=array(inf)\*s)
Return dictionary of peri stimulus time histograms for a dictionary of spike train lists.

#### **Parameters**

- trains (dict) A dictionary of lists of neo.core.SpikeTrain objects.
- bin\_size (Quantity scalar) The desired bin size (as a time quantity).
- rate correction (bool) Determines if a rates (True) or counts (False) are returned.
- **start** (*Quantity scalar*) The desired time for the start of the first bin. It will be recalculated if there are spike trains which start later than this time.
- **stop** (*Quantity scalar*) The desired time for the end of the last bin. It will be recalculated if there are spike trains which end earlier than this time.

**Returns** A dictionary (with the same indices as trains) of arrays containing counts (or rates if rate\_correction is True) and the bin borders.

Return type dict, Quantity 1D

Create a spike density estimation from a dictionary of lists of spike trains.

The spike density estimations give an estimate of the instantaneous rate. The density estimation is evaluated at 1024 equally spaced points covering the range of the input spike trains. Optionally finds optimal kernel size for given data using the algorithm from (Shimazaki, Shinomoto. Journal of Computational Neuroscience. 2010).

# **Parameters**

- trains (dict) A dictionary of neo.core.SpikeTrain lists.
- **start** (*Quantity scalar*) The desired time for the start of the estimation. It will be recalculated if there are spike trains which start later than this time. This parameter can be negative (which could be useful when aligning on events).
- **stop** (*Quantity scalar*) The desired time for the end of the estimation. It will be recalculated if there are spike trains which end earlier than this time.

- **kernel** (func or signal\_processing.Kernel) The kernel function or instance to use, should accept two parameters: A ndarray of distances and a kernel size. The total area under the kernel function should be 1. Default: Gaussian kernel
- kernel\_size (Quantity scalar) A uniform kernel size for all spike trains. Only used if
  optimization of kernel sizes is not used.
- optimize\_steps (*Quantity 1D*) An array of time lengths that will be considered in the kernel width optimization. Note that the optimization assumes a Gaussian kernel and will most likely not give the optimal kernel size if another kernel is used. If None, kernel\_size will be used.
- **progress** (spykeutils.progress\_indicator.ProgressIndicator) Set this parameter to report progress.

#### Returns

Three values:

- A dictionary of the spike density estimations (Quantity 1D in Hz). Indexed the same as trains.
- A dictionary of kernel sizes (Quantity scalars). Indexed the same as trains.
- The used evaluation points.

Return type dict, dict, Quantity 1D

# 5.1.5 signal\_processing Module

```
class CausalDecayingExpKernel (kernel_size=array(1.0) * s, normalize=True)
```

Bases: spykeutils.signal\_processing.Kernel

Unnormalized: 
$$K(t) = \exp(-\frac{t}{\tau})\Theta(t)$$
 with  $\Theta(t) = \left\{ \begin{array}{ll} 0, & x < 0 \\ 1, & x \geq 0 \end{array} \right.$  and kernel size  $\tau$ .

Normalized to unit area:  $K'(t) = \frac{1}{2}K(t)$ 

boundary\_enclosing\_at\_least (fraction)

static evaluate (t, kernel\_size)

normalization factor (kernel size)

class GaussianKernel (kernel\_size=array(1.0) \* s, normalize=True)

Bases: spykeutils.signal\_processing.SymmetricKernel

Unnormalized:  $K(t) = \exp(-\frac{t^2}{2\sigma^2})$  with kernel size  $\sigma$  (corresponds to the standard deviation of a Gaussian distribution).

Normalized to unit area:  $K'(t) = \frac{1}{\sigma \sqrt{2\pi}} K(t)$ 

boundary\_enclosing\_at\_least (fraction)

static evaluate (t, kernel\_size)

normalization\_factor (kernel\_size)

class Kernel (kernel\_size, normalize)

Bases: object

Base class for kernels.

### boundary\_enclosing\_at\_least (fraction)

Calculates the boundary b so that the integral from -b to b encloses at least a certain fraction of the integral over the complete kernel.

**Parameters fraction** (*float*) – Fraction of the whole area which at least has to be enclosed.

**Returns** boundary

Return type Quantity scalar

### is symmetric()

Should return *True* if the kernel is symmetric.

### normalization\_factor(kernel\_size)

Returns the factor needed to normalize the kernel to unit area.

**Parameters** kernel\_size (*Quantity scalar*) – Controls the width of the kernel.

**Returns** Factor to normalize the kernel to unit width.

Return type Quantity scalar

# summed dist matrix(vectors, presorted=False)

Calculates the sum of all element pair distances for each pair of vectors.

If  $(a_1, \ldots, a_n)$  and  $(b_1, \ldots, b_m)$  are the *u*-th and *v*-th vector from *vectors* and *K* the kernel, the resulting entry in the 2D array will be  $D_{uv} = \sum_{i=1}^n \sum_{j=1}^m K(a_i - b_j)$ .

### **Parameters**

- **vectors** (*sequence*) A sequence of Quantity 1D to calculate the summed distances for each pair. The required units depend on the kernel. Usually it will be the inverse unit of the kernel size.
- **presorted** (*bool*) Some optimized specializations of this function may need sorted vectors. Set *presorted* to *True* if you know that the passed vectors are already sorted to skip the sorting and thus increase performance.

Return type Quantity 2D

# class KernelFromFunction (kernel\_func, kernel\_size)

Bases: spykeutils.signal\_processing.Kernel

Creates a kernel form a function. Please note, that not all methods for such a kernel are implemented.

is symmetric()

# class LaplacianKernel ( $kernel\_size = array(1.0) * s, normalize = True$ )

Bases: spykeutils.signal\_processing.SymmetricKernel

Unnormalized:  $K(t) = \exp(-|\frac{t}{\tau}|)$  with kernel size  $\tau$ .

Normalized to unit area:  $K'(t) = \frac{1}{2\tau}K(t)$ 

boundary\_enclosing\_at\_least (fraction)

static evaluate (t, kernel\_size)

normalization\_factor(kernel\_size)

summed\_dist\_matrix (vectors, presorted=False)

# class RectangularKernel (half\_width=array(1.0) \* s, normalize=True)

Bases: spykeutils.signal\_processing.SymmetricKernel

Unnormalized:  $K(t) = \begin{cases} 1, & |t| < \tau \\ 0, & |t| \ge \tau \end{cases}$  with kernel size  $\tau$  corresponding to the half width.

```
Normalized to unit area: K'(t) = \frac{1}{2\tau}K(t)

boundary_enclosing_at_least (fraction)

static evaluate (t, half_width)

normalization_factor (half_width)

class SymmetricKernel (kernel_size, normalize)

Bases: spykeutils.signal_processing.Kernel

Base class for symmetric kernels.

is_symmetric()

summed_dist_matrix (vectors, presorted=False)
```

**class TriangularKernel** ( $half\_width=array(1.0)*s, normalize=True$ )

 $Bases: \verb|spykeutils.signal_processing.SymmetricKernel| \\$ 

Unnormalized:  $K(t) = \begin{cases} 1 - \frac{|t|}{\tau}, & |t| < \tau \\ 0, & |t| \ge \tau \end{cases}$  with kernel size  $\tau$  corresponding to the half width.

Normalized to unit area:  $K'(t) = \frac{1}{\tau}K(t)$ 

boundary\_enclosing\_at\_least (fraction)

static evaluate (t, half\_width)

normalization\_factor(half\_width)

as\_kernel\_of\_size(obj, kernel\_size)

Returns a kernel of desired size.

#### **Parameters**

- **obj** (*Kernel or func*) Either an existing kernel or a kernel function. A kernel function takes two arguments. First a *Quantity 1D* of evaluation time points and second a kernel size.
- **kernel\_size** (*Quantity 1D*) Desired size of the kernel.

**Returns** A Kernel with the desired kernel size. If *obj* is already a Kernel instance, a shallow copy of this instance with changed kernel size will be returned. If *obj* is a function it will be wrapped in a Kernel instance.

Return type Kernel

#### **Parameters**

- **kernel** (Kernel or function) The kernel or kernel function. If a kernel function is used it should take exactly one 1-D array as argument.
- area\_fraction (float) Fraction between 0 and 1 (exclusive) of the integral of the kernel which will be at least covered by the discretization. Will be ignored if num\_bins is not None. If area\_fraction is used, the kernel has to provide a method boundary\_enclosing\_at\_least() (see Kernel.boundary\_enclosing\_at\_least()).
- **sampling\_rate** (*Quantity scalar*) Sampling rate for the discretization. The unit will typically be a frequency unit.
- **num\_bins** (*int*) Number of bins to use for the discretization.

• ensure\_unit\_area (bool) – If True, the area of the discretized kernel will be normalized to 1.0.

# Return type Quantity 1D

**smooth** (*binned*, *kernel*, *sampling\_rate*, *mode='same'*, \*\**kernel\_discretization\_params*)

Smoothes a binned representation (e.g. of a spike train) by convolving with a kernel.

#### **Parameters**

- **binned** (1-D array) Bin array to smooth.
- **kernel** (Kernel) The kernel instance to convolve with.
- **sampling\_rate** (*Quantity scalar*) The sampling rate which will be used to discretize the kernel. It should be equal to the sampling rate used to obtain *binned*. The unit will typically be a frequency unit.
- **mode** ({'same', 'full', 'valid'}) -
  - 'same': The default which returns an array of the same size as binned
  - 'full': Returns an array with a bin for each shift where *binned* and the discretized kernel overlap by at least one bin.
  - 'valid': Returns only the discretization bins where the discretized kernel and binned completely overlap.

See also numpy.convolve.

• **kernel\_discretization\_params** (*dict*) – Additional discretization arguments which will be passed to discretize\_kernel().

**Returns** The smoothed representation of *binned*.

# Return type Quantity 1D

#### **Parameters**

- train (neo.core.SpikeTrain) Spike train to convolve.
- **kernel** (Kernel) The kernel instance to convolve with.
- **sampling\_rate** (*Quantity scalar*) The sampling rate which will be used to bin the spike train. The unit will typically be a frequency unit.
- mode ({'same', 'full', 'valid'}) -
  - 'same': The default which returns an array covering the whole duration of the spike train train.
  - 'full': Returns an array with additional discretization bins in the beginning and end so that for each spike the whole discretized kernel is included.
  - 'valid': Returns only the discretization bins where the discretized kernel and spike train completely overlap.

See also scipy.signal.convolve().

• **binning\_params** (*dict*) – Additional discretization arguments which will be passed to tools.bin\_spike\_trains().

• **kernel\_discretization\_params** (*dict*) – Additional discretization arguments which will be passed to discretize kernel().

**Returns** The convolved spike train, the boundaries of the discretization bins

**Return type** (Quantity 1D, Quantity 1D with the inverse units of *sampling\_rate*)

# 5.1.6 spike\_train\_generation Module

```
gen_homogeneous_poisson(rate, t_start=array(0.0) * s, t_stop=None, max_spikes=None, refractory=array(0.0) * s)
```

Generate a homogeneous Poisson spike train. The length is controlled with  $t\_stop$  and  $max\_spikes$ . Either one or both of these arguments have to be given.

#### **Parameters**

- rate (Quantity scalar) Average firing rate of the spike train to generate as frequency scalar.
- **t\_start** (*Quantity scalar*) Time at which the spike train begins as time scalar. The first actual spike will be greater than this time.
- **t\_stop** (*Quantity scalar*) Time at which the spike train ends as time scalar. All generated spikes will be lower or equal than this time. If set to None, the number of generated spikes is controlled by *max\_spikes* and *t\_stop* will be equal to the last generated spike.
- max\_spikes Maximum number of spikes to generate. Fewer spikes might be generated in case t\_stop is also set.
- **refractory** (*Quantity scalar*) Absolute refractory period as time scalar. No spike will follow another spike for the given duration. Afterwards the firing rate will instantaneously be set to *rate* again.

**Returns** The generated spike train.

Return type neo.core.SpikeTrain

```
\begin{tabular}{ll} {\tt gen\_inhomogeneous\_poisson} \ (modulation, & max\_rate, & t\_start=array(0.0) & * & s, & t\_stop=None, \\ & max\_spikes=None, refractory=array(0.0) & * & s) \\ \end{tabular}
```

Generate an inhomogeneous Poisson spike train. The length is controlled with *t\_stop* and *max\_spikes*. Either one or both of these arguments have to be given.

# **Parameters**

- modulation (function) Function  $f((t_1, \ldots, t_n))$ :  $[t\_start, t\_end]^n \to [0, 1]^n$  giving the instantaneous firing rates at times  $(t_1, \ldots, t_n)$  as proportion of  $max\_rate$ . Thus, a 1-D array will be passed to the function and it should return an array of the same size.
- max\_rate (Quantity scalar) Maximum firing rate of the spike train to generate as frequency scalar.
- **t\_start** (*Quantity scalar*) Time at which the spike train begins as time scalar. The first actual spike will be greater than this time.
- **t\_stop** (*Quantity scalar*) Time at which the spike train ends as time scalar. All generated spikes will be lower or equal than this time. If set to None, the number of generated spikes is controlled by *max\_spikes* and *t\_stop* will be equal to the last generated spike.
- **refractory** (*Quantity scalar*) Absolute refractory period as time scalar. No spike will follow another spike for the given duration. Afterwards the firing rate will instantaneously be set to *rate* again.

**Returns** The generated spike train.

Return type neo.core.SpikeTrain

# 5.1.7 spike\_train\_metrics Module

cs dist (trains, smoothing filter, sampling rate, filter area fraction=0.99999)

Calculates the Cauchy-Schwarz distance between two spike trains given a smoothing filter.

Let  $v_a(t)$  and  $v_b(t)$  with  $t \in \mathcal{T}$  be the spike trains convolved with some smoothing filter and  $V(a,b) = \int_{\mathcal{T}} v_a(t) v_b(t) dt$ . Then, the Cauchy-Schwarz distance of the spike trains is defined as  $d_{CS}(a,b) = \arccos \frac{V(a,b)^2}{V(a,a)V(b,b)}$ .

The Cauchy-Schwarz distance is closely related to the Schreiber et al. similarity measure  $S_S$  by  $d_{CS} = \arccos S_S^2$ 

This function numerically convolves the spike trains with the smoothing filter which can be quite slow and inaccurate. If the analytical result of the autocorrelation of the smoothing filter is known, one can use schreiber\_similarity() for a more efficient and precise calculation.

Further information can be found in Paiva, A. R. C., Park, I., & Principe, J. (2010). Inner products for representation and learning in the spike train domain. Statistical Signal Processing for Neuroscience and Neurotechnology, Academic Press, New York.

#### **Parameters**

- **trains** (*sequence*) Sequence of neo.core.SpikeTrain objects of which the distance will be calculated pairwise.
- **smoothing\_filter** (signal\_processing.Kernel) **Smoothing filter** to be convolved with the spike trains.
- **sampling\_rate** (*Quantity scalar*) The sampling rate which will be used to bin the spike trains as inverse time scalar.
- filter\_area\_fraction (float) A value between 0 and 1 which controls the interval over which the smoothing filter will be discretized. At least the given fraction of the complete smoothing filter area will be covered. Higher values can lead to more accurate results (besides the sampling rate).

**Returns** Matrix containing the Cauchy-Schwarz distance of all pairs of spike trains

**Return type** 2-D array

 $\textbf{event\_synchronization} \ (trains, \ tau=None, \ kernel=signal\_processing. Rectangular Kernel (1.0, \ normal-ize=False), sort=True)$ 

Calculates the event synchronization.

Let d(x|y) be the count of spikes in y which occur shortly before an event in x with a time difference of less than  $\tau$ . Moreover, let  $n_x$  and  $n_y$  be the number of total spikes in the spike trains x and y. The event synchrony is then defined as  $Q_T = \frac{d(x|y) + d(y|x)}{\sqrt{n_x n_y}}$ .

The time maximum time lag  $\tau$  can be determined automatically for each pair of spikes  $t_i^x$  and  $t_j^y$  by the formula  $\tau_{ij}=\frac{1}{2}\min\{t_{i+1}^x-t_i^x,t_i^x-t_{i-1}^x,t_{j+1}^y-t_j^y,t_j^y-t_{j-1}^y\}$ 

Further and more detailed information can be found in *Quiroga*, R. Q., Kreuz, T., & Grassberger, P. (2002). Event synchronization: a simple and fast method to measure synchronicity and time delay patterns. Physical Review E, 66(4), 041904.

## **Parameters**

• **trains** (*sequence*) – Sequence of neo.core.SpikeTrain objects of which the van Rossum distance will be calculated pairwise.

- tau (*Quantity scalar*) The maximum time lag for two spikes to be considered coincident or synchronous as time scalar. To have it determined automatically by above formula set it to *None*.
- kernel (signal\_processing.Kernel) Kernel to use in the calculation of the distance.
- **sort** (*bool*) Spike trains with sorted spike times are be needed for the calculation. You can set *sort* to *False* if you know that your spike trains are already sorted to decrease calculation time.

**Returns** Matrix containing the event synchronization for all pairs of spike trains.

**Return type** 2-D array

hunter\_milton\_similarity (trains, tau=array(1.0) \* s, kernel=None)

Calculates the Hunter-Milton similarity measure.

If the kernel function is denoted as K(t), a function  $d(x_k) = K(x_k - y_{k'})$  can be defined with  $y_{k'}$  being the closest spike in spike train y to the spike  $x_k$  in spike train x. With this the Hunter-Milton similarity measure is  $S_H = \frac{1}{2} \left( \frac{1}{n_x} \sum_{k=1}^{n_x} d(x_k) + \frac{1}{n_y} \sum_{k'=1}^{n_y} d(y_{k'}) \right)$ .

This implementation returns 0 if one of the spike trains is empty, but 1 if both are empty.

Further information can be found in

- •Hunter, J. D., & Milton, J. G. (2003). Amplitude and Frequency Dependence of Spike Timing: Implications for Dynamic Regulation. Journal of Neurophysiology.
- •Dauwels, J., Vialatte, F., Weber, T., & Cichocki, A. (2009). On similarity measures for spike trains. Advances in Neuro-Information Processing, 177-185.

#### **Parameters**

- trains (sequence) Sequence of neo.core.SpikeTrain objects of which the Hunter-Milton similarity will be calculated pairwise.
- **tau** (*Quantity scalar*) The time scale for determining the coincidence of two events as time scalar.
- **kernel** (signal\_processing.Kernel) Kernel to use in the calculation of the distance. If *None*, a unnormalized Laplacian kernel will be used.

**Returns** Matrix containing the Hunter-Milton similarity for all pairs of spike trains.

**Return type** 2-D array

 $\verb"norm_dist" (\textit{trains}, \textit{smoothing\_filter}, \textit{sampling\_rate}, \textit{filter\_area\_fraction} = 0.99999)$ 

Calculates the norm distance between spike trains given a smoothing filter.

Let  $v_a(t)$  and  $v_b(t)$  with  $t \in \mathcal{T}$  be the spike trains convolved with some smoothing filter. Then, the norm distance of the spike trains is defined as  $d_{ND}(a,b) = \sqrt{\int_{\mathcal{T}} (v_a(t) - v_b(t))^2 dt}$ .

Further information can be found in Paiva, A. R. C., Park, I., & Principe, J. (2010). Inner products for representation and learning in the spike train domain. Statistical Signal Processing for Neuroscience and Neurotechnology, Academic Press, New York.

#### **Parameters**

• **trains** (*sequence*) – Sequence of neo.core.SpikeTrain objects of which the distance will be calculated pairwise.

- smoothing\_filter (signal\_processing.Kernel) Smoothing filter to be convolved with the spike trains.
- **sampling\_rate** (*Quantity scalar*) The sampling rate which will be used to bin the spike trains as inverse time scalar.
- **filter\_area\_fraction** (*float*) A value between 0 and 1 which controls the interval over which the smoothing filter will be discretized. At least the given fraction of the complete smoothing filter area will be covered. Higher values can lead to more accurate results (besides the sampling rate).

Returns Matrix containing the norm distance of all pairs of spike trains given the smoothing\_filter.

**Return type** Quantity 2D with units depending on the smoothing filter (usually temporal frequency units)

# schreiber\_similarity(trains, kernel, sort=True)

Calculates the Schreiber et al. similarity measure between spike trains given a kernel.

Let  $v_a(t)$  and  $v_b(t)$  with  $t \in \mathcal{T}$  be the spike trains convolved with some smoothing filter and  $V(a,b) = \int_{\mathcal{T}} v_a(t) v_b(t) dt$ . The autocorrelation of the smoothing filter corresponds to the kernel used to analytically calculate the Schreiber et al. similarity measure. It is defined as  $S_S(a,b) = \frac{V(a,b)}{\sqrt{V(a,a)V(b,b)}}$ . It is closely related to the Cauchy-Schwarz distance  $d_{CS}$  by  $S_S = \sqrt{\cos d_{CS}}$ .

In opposite to cs\_dist() which numerically convolves the spike trains with a smoothing filter, this function directly uses the kernel resulting from the smoothing filter's autocorrelation. This allows a more accurate and faster calculation.

Further information can be found in:

- •Dauwels, J., Vialatte, F., Weber, T., & Cichocki, A. (2009). On similarity measures for spike trains. Advances in Neuro-Information Processing, 177-185.
- •Paiva, A. R. C., Park, I., & Principe, J. C. (2009). A comparison of binless spike train measures. Neural Computing and Applications, 19(3), 405-419. doi:10.1007/s00521-009-0307-6

### **Parameters**

- **trains** (*sequence*) Sequence of neo.core.SpikeTrain objects of which the distance will be calculated pairwise.
- **kernel** (signal\_processing.Kernel) Kernel to use. It corresponds to a smoothing filter by being the autocorrelation of such a filter.
- **sort** (*bool*) Spike trains with sorted spike times will be needed for the calculation. You can set *sort* to *False* if you know that your spike trains are already sorted to decrease calculation time.

**Returns** Matrix containing the Schreiber et al. similarity measure of all pairs of spike trains.

**Return type** 2-D array

**st\_inner** (*a*, *b*, *smoothing\_filter*, *sampling\_rate*, *filter\_area\_fraction=0.99999*)

Calculates the inner product of spike trains given a smoothing filter.

Let  $v_a(t)$  and  $v_b(t)$  with  $t \in \mathcal{T}$  be the spike trains convolved with some smoothing filter. Then, the inner product of the spike trains is defined as  $\int_{\mathcal{T}} v_a(t)v_b(t)dt$ .

Further information can be found in Paiva, A. R. C., Park, I., & Principe, J. (2010). Inner products for representation and learning in the spike train domain. Statistical Signal Processing for Neuroscience and Neurotechnology, Academic Press, New York.

### **Parameters**

- a (sequence) Sequence of neo.core.SpikeTrain objects.
- **b** (sequence) Sequence of neo.core.SpikeTrain objects.
- **smoothing\_filter** (signal\_processing.Kernel) A smoothing filter to be convolved with the spike trains.
- **sampling\_rate** (*Quantity scalar*) The sampling rate which will be used to bin the spike train as inverse time scalar.
- filter\_area\_fraction (float) A value between 0 and 1 which controls the interval over which the smoothing\_filter will be discretized. At least the given fraction of the complete smoothing\_filter area will be covered. Higher values can lead to more accurate results (besides the sampling rate).

**Returns** Matrix containing the inner product for each pair of spike trains with one spike train from a and the other one from b.

**Return type** Quantity 2D with units depending on the smoothing filter (usually temporal frequency units)

**st\_norm** (*train*, *smoothing\_filter*, *sampling\_rate*, *filter\_area\_fraction=0.99999*)

Calculates the spike train norm given a smoothing filter.

Let v(t) with  $t \in \mathcal{T}$  be a spike train convolved with some smoothing filter. Then, the norm of the spike train is defined as  $\int_{\mathcal{T}} v(t)^2 dt$ .

Further information can be found in Paiva, A. R. C., Park, I., & Principe, J. (2010). Inner products for representation and learning in the spike train domain. Statistical Signal Processing for Neuroscience and Neurotechnology, Academic Press, New York.

## **Parameters**

- train (neo.core.SpikeTrain) Spike train of which to calculate the norm.
- **smoothing\_filter** (signal\_processing.Kernel) **Smoothing filter** to be convolved with the spike train.
- **sampling\_rate** (*Quantity scalar*) The sampling rate which will be used to bin the spike train as inverse time scalar.
- filter\_area\_fraction (float) A value between 0 and 1 which controls the interval over which the smoothing filter will be discretized. At least the given fraction of the complete smoothing filter area will be covered. Higher values can lead to more accurate results (besides the sampling rate).

**Returns** The norm of the spike train given the smoothing filter.

**Return type** Quantity scalar with units depending on the smoothing filter (usually temporal frequency units)

 $\verb"van_rossum_dist" (\textit{trains}, \textit{tau} = \textit{array}(1.0) * s, \textit{kernel} = None, \textit{sort} = \textit{True})$ 

Calculates the van Rossum distance.

It is defined as Euclidean distance of the spike trains convolved with a causal decaying exponential smoothing filter. A detailed description can be found in *Rossum*, *M. C. W.* (2001). A novel spike distance. Neural Computation, 13(4), 751-763. This implementation is normalized to yield a distance of 1.0 for the distance between an empty spike train and a spike train with a single spike. Divide the result by sqrt(2.0) to get the normalization used in the cited paper.

Given N spike trains with n spikes on average the run-time complexity of this function is  $O(N^2n^2)$ . An implementation in  $O(N^2n)$  would be possible but has a high constant factor rendering it slower in practical cases.

# **Parameters**

- **trains** (*sequence*) Sequence of neo.core.SpikeTrain objects of which the van Rossum distance will be calculated pairwise.
- **tau** (*Quantity scalar*) Decay rate of the exponential function as time scalar. Controls for which time scale the metric will be sensitive. This parameter will be ignored if *kernel* is not *None*. May also be scipy.inf which will lead to only measuring differences in spike count.
- **kernel** (signal\_processing.Kernel) Kernel to use in the calculation of the distance. This is not the smoothing filter, but its autocorrelation. If *kernel* is *None*, an unnormalized Laplacian kernel with a size of *tau* will be used.
- **sort** (*bool*) Spike trains with sorted spike times might be needed for the calculation. You can set *sort* to *False* if you know that your spike trains are already sorted to decrease calculation time.

**Returns** Matrix containing the van Rossum distances for all pairs of spike trains.

Return type 2-D array

van\_rossum\_multiunit\_dist (units, weighting, tau=array(1.0) \* s, kernel=None)
Calculates the van Rossum multi-unit distance.

The single-unit distance is defined as Euclidean distance of the spike trains convolved with a causal decaying exponential smoothing filter. A detailed description can be found in *Rossum*, *M. C. W.* (2001). A novel spike distance. Neural Computation, 13(4), 751-763. This implementation is normalized to yield a distance of 1.0 for the distance between an empty spike train and a spike train with a single spike. Divide the result by sqrt(2.0) to get the normalization used in the cited paper.

Given the p- and q-th spike train of a and respectively b let  $R_{pq}$  be the squared single-unit distance between these two spike trains. Then the multi-unit distance is  $\sqrt{\sum_{p}(R_{pp}+c\cdot\sum_{q\neq p}R_{pq})}$  with c being equal to weighting. The weighting parameter controls the interpolation between a labeled line and a summed population coding.

More information can be found in *Houghton, C., & Kreuz, T.* (2012). On the efficient calculation of van Rossum distances. Network: Computation in Neural Systems, 23(1-2), 48-58.

Given N spike trains in total with n spikes on average the run-time complexity of this function is  $O(N^2n^2)$  and  $O(N^2+Nn^2)$  memory will be needed.

#### **Parameters**

- units (dict) Dictionary of sequences with each sequence containing the trials of one unit. Each trial should be a neo.core.SpikeTrain and all units should have the same number of trials.
- **weighting** (*float*) Controls the interpolation between a labeled line and a summed population coding.
- tau (*Quantity scalar*) Decay rate of the exponential function as time scalar. Controls for which time scale the metric will be sensitive. This parameter will be ignored if *kernel* is not *None*. May also be scipy.inf which will lead to only measuring differences in spike count.
- **kernel** (signal\_processing.Kernel) Kernel to use in the calculation of the distance. This is not the smoothing filter, but its autocorrelation. If *kernel* is *None*, an unnormalized Laplacian kernel with a size of *tau* will be used.

**Returns** A 2D array with the multi-unit distance for each pair of trials.

Return type 2D arrary

 $\verb|victor_purpura_dist| (\textit{trains}, \textit{q} = \textit{array}(1.0) * \textit{Hz}, \textit{kernel} = \textit{None}, \textit{sort} = \textit{True})$ 

Calculates the Victor-Purpura's (VP) distance. It is often denoted as  $D^{\text{spike}}[q]$ .

It is defined as the minimal cost of transforming spike train a into spike train b by using the following operations:

- •Inserting or deleting a spike (cost 1.0).
- •Shifting a spike from t to t' (cost  $q \cdot |t t'|$ ).

A detailed description can be found in *Victor, J. D., & Purpura, K. P. (1996). Nature and precision of temporal coding in visual cortex: a metric-space analysis. Journal of Neurophysiology.* 

Given the average number of spikes n in a spike train and N spike trains the run-time complexity of this function is  $O(N^2n^2)$  and  $O(N^2+n^2)$  memory will be needed.

### **Parameters**

- **trains** (*sequence*) Sequence of neo.core.SpikeTrain objects of which the distance will be calculated pairwise.
- q (Quantity scalar) Cost factor for spike shifts as inverse time scalar. If kernel is not None,
   q will be ignored.
- **kernel** (signal\_processing.Kernel) Kernel to use in the calculation of the distance. If *kernel* is *None*, an unnormalized triangular kernel with a half width of 2.0/q will be used.
- **sort** (*bool*) Spike trains with sorted spike times will be needed for the calculation. You can set *sort* to *False* if you know that your spike trains are already sorted to decrease calculation time.

**Returns** Matrix containing the VP distance of all pairs of spike trains.

Return type 2-D array

 $victor\_purpura\_multiunit\_dist$  (units, reassignment\\_cost, q=array(1.0)\*Hz, kernel=None) Calculates the Victor-Purpura's (VP) multi-unit distance.

It is defined as the minimal cost of transforming the spike trains a into spike trains b by using the following operations:

- •Inserting or deleting a spike (cost 1.0).
- •Shifting a spike from t to t' (cost  $q \cdot |t t'|$ ).
- •Moving a spike to another spike train (cost reassignment cost).

A detailed description can be found in Aronov, D. (2003). Fast algorithm for the metric-space analysis of simultaneous responses of multiple single neurons. Journal of Neuroscience Methods.

Given the average number of spikes N in a spike train and L units with n spike trains each the run-time complexity is  $O(n^2LN^{L+1})$ . The space complexity is  $O(n^2+LN^{L+1})$ .

For calculating the distance between only two units one should use victor\_purpura\_dist() which is more efficient.

# **Parameters**

• units (dict) – Dictionary of sequences with each sequence containing the trials of one unit. Each trial should be a neo.core.SpikeTrain and all units should have the same number of trials.

- reassignment\_cost (*float*) Cost to reassign a spike from one train to another (sometimes denoted with k). Should be between 0 and 2. For 0 spikes can be reassigned without any cost, for 2 and above it is cheaper to delete and reinsert a spike.
- **q** (*Quantity scalar*) Cost factor for spike shifts as inverse time scalar. If *kernel* is not *None*, *q* will be ignored.
- **kernel** (signal\_processing.Kernel) Kernel to use in the calculation of the distance. If *kernel* is *None*, an unnormalized triangular kernel with a half width of 2.0/q will be used.

**Returns** A 2D array with the multi-unit distance for each pair of trials.

**Return type** 2D arrary

# 5.1.8 sorting quality assesment Module

Functions for estimating the quality of spike sorting results. These functions estimate false positive and false negative fractions.

# calculate overlap fp fn (means, spikes)

Return a dict of tuples (False positive rate, false negative rate) indexed by unit. Deprecated since version 0.2.1. Use  $overlap\_fp\_fn()$  instead.

Details for the calculation can be found in (Hill et al. The Journal of Neuroscience. 2011). This function works on prewhitened data, which means it assumes that all clusters have a uniform normal distribution. Data can be prewhitened using the noise covariance matrix.

The calculation for total false positive and false negative rates does not follow (Hill et al. The Journal of Neuroscience. 2011), where a simple addition of pairwise probabilities is proposed. Instead, the total error probabilities are estimated using all clusters at once.

#### **Parameters**

- **means** (*dict*) Dictionary of prewhitened cluster means (e.g. unit templates) indexed by unit as neo.core.Spike objects or numpy arrays for all units.
- **spikes** (*dict*) Dictionary, indexed by unit, of lists of prewhitened spike waveforms as neo.core. Spike objects or numpy arrays for all units.

#### Returns

Two values:

- A dictionary (indexed by unit) of total (false positives, false negatives) tuples.
- A dictionary of dictionaries, both indexed by units, of pairwise (false positives, false negatives) tuples.

Return type dict, dict

# calculate\_refperiod\_fp (num\_spikes, refperiod, violations, total\_time)

Return the rate of false positives calculated from refractory period calculations for each unit. The equation used is described in (Hill et al. The Journal of Neuroscience. 2011).

# **Parameters**

- num\_spikes (dict) Dictionary of total number of spikes, indexed by unit.
- **refperiod** (*Quantity scalar*) The refractory period (time). If the spike sorting algorithm includes a censored period (a time after a spike during which no new spikes can be found), subtract it from the refractory period before passing it to this function.

- **violations** (*dict*) Dictionary of total number of violations, indexed the same as num\_spikes.
- total\_time (Quantity scalar) The total time in which violations could have occured.

**Returns** A dictionary of false positive rates indexed by unit. Note that values above 0.5 can not be directly interpreted as a false positive rate! These very high values can e.g. indicate that the generating processes are not independent.

# get\_refperiod\_violations (spike\_trains, refperiod, progress=None)

Return the refractory period violations in the given spike trains for the specified refractory period.

### **Parameters**

- spike\_trains (dict) Dictionary of lists of neo.core.SpikeTrain objects.
- **refperiod** (*Quantity scalar*) The refractory period (time).
- **progress** (spykeutils.progress\_indicator.ProgressIndicator) Set this parameter to report progress.

#### Returns

Two values:

- The total number of violations.
- A dictionary (with the same indices as spike\_trains) of arrays with violation times (Quantity 1D with the same unit as refperiod) for each spike train.

# Return type int, dict

# overlap\_fp\_fn (spikes, means=None, covariances=None)

Return dicts of tuples (False positive rate, false negative rate) indexed by unit. This function needs sklearn if covariances is not set to 'white'.

This function estimates the pairwise and total false positive and false negative rates for a number of waveform clusters. The results can be interpreted as follows: False positives are the fraction of spikes in a cluster that is estimated to belong to a different cluster (a specific cluster for pairwise results or any other cluster for total results). False negatives are the number spikes from other clusters that are estimated to belong to a given cluster (also expressed as fraction, this number can be larger than 1 in extreme cases).

Details for the calculation can be found in (Hill et al. The Journal of Neuroscience. 2011). The calculation for total false positive and false negative rates does not follow Hill et al., who propose a simple addition of pairwise probabilities. Instead, the total error probabilities are estimated using all clusters at once.

#### **Parameters**

- **spikes** (*dict*) Dictionary, indexed by unit, of lists of spike waveforms as neo.core.Spike objects or numpy arrays. If the waveforms have multiple channels, they will be flattened automatically. All waveforms need to have the same number of samples.
- means (dict) Dictionary, indexed by unit, of lists of spike waveforms as neo.core. Spike objects or numpy arrays. Means for units that are not in this dictionary will be estimated using the spikes. Note that if you pass 'white' for covariances and you want to provide means, they have to be whitened in the same way as the spikes. Default: None, means will be estimated from data.
- **covariances** (*dict or str*) Dictionary, indexed by unit, of lists of covariance matrices. Covariances for units that are not in this dictionary will be estimated using the spikes. It is useful to give a covariance matrix if few spikes are present consider using the noise covariance. If you use prewhitened spikes (i.e. all clusters are normal distributed, so their

covariance matrix is the identity), you can pass 'white' here. The calculation will be much faster in this case and the sklearn package is not required. Default: None, covariances will estimated from data.

#### Returns

Two values:

- A dictionary (indexed by unit) of total (false positive rate, false negative rate) tuples.
- A dictionary of dictionaries, both indexed by units, of pairwise (false positive rate, false negative rate) tuples.

## Return type dict, dict

```
variance_explained(spikes, means=None, noise=None)
```

Returns the fraction of variance in each channel that is explained by the means.

Values below 0 or above 1 for large data sizes indicate that some assumptions were incorrect (e.g. about channel noise) and the results should not be trusted.

#### **Parameters**

- spikes (dict) Dictionary, indexed by unit, of neo.core.SpikeTrain objects (where the waveforms member includes the spike waveforms) or lists of neo.core.Spike objects.
- means (dict) Dictionary, indexed by unit, of lists of spike waveforms as neo.core.Spike objects or numpy arrays. Means for units that are not in this dictionary will be estimated using the spikes. Default: None - means will be estimated from given spikes.
- noise (Quantity 1D) The known noise levels (as variance) per channel of the original data. This should be estimated from the signal periods that do not contain spikes, otherwise the explained variance could be overestimated. If None, the estimate of explained variance is done without regard for noise. Default: None

Return dict A dictionary of arrays, both indexed by unit. If noise is None, the dictionary contains the fraction of explained variance per channel without taking noise into account. If noise is given, it contains the fraction of variance per channel explained by the means and given noise level together.

## 5.1.9 stationarity Module

```
spike amplitude histogram (trains,
                                                      num bins,
                                                                             uniform_y_scale=True,
                                  unit=UnitQuantity('microvolt', 1e-06 * V, 'uV'), progress=None)
```

Return a spike amplitude histogram.

The resulting is useful to assess the drift in spike amplitude over a longer recording. It shows histograms (one for each trains entry, e.g. segment) of maximum and minimum spike amplitudes.

#### **Parameters**

- trains (list) A list of lists of neo.core.SpikeTrain objects. Each entry of the outer list will be one point on the x-axis (they could correspond to segments), all amplitude occurences of spikes contained in the inner list will be added up.
- **num\_bins** (*int*) Number of bins for the histograms.
- uniform\_y\_scale (bool) If True, the histogram for each channel will use the same bins. Otherwise, the minimum bin range is computed separately for each channel.

- **unit** (*Quantity*) Unit of Y-Axis.
- **progress** (spykeutils.progress\_indicator.ProgressIndicator) **Set this** parameter to report progress.

#### Returns

A tuple with three values:

- A three-dimensional histogram matrix, where the first dimension corresponds to bins, the second dimension to the entries of trains (e.g. segments) and the third dimension to channels.
- A list of the minimum amplitude value for each channel (all values will be equal if uniform\_y\_scale is true).
- A list of the maximum amplitude value for each channel (all values will be equal if uniform\_y\_scale is true).

Return type (ndarray, list, list)

## 5.1.10 tools Module

## apply\_to\_dict (fn, dictionary, \*args)

Applies a function to all spike trains in a dictionary of spike train sequences.

#### **Parameters**

- fn (function) Function to apply. Should take a neo.core.SpikeTrain as first argument.
- dictionary (dict) Dictionary of sequences of neo.core.SpikeTrain objects to apply
  the function to.
- args Additional arguments which will be passed to fn.

**Returns** A new dictionary with the same keys as dictionary.

Return type dict

bin\_spike\_trains (trains, sampling\_rate, t\_start=None, t\_stop=None)

Creates binned representations of a spike trains.

#### **Parameters**

- trains (dict) A dictionary of sequences of neo.core.SpikeTrain objects.
- **sampling\_rate** (*Quantity scalar*) The sampling rate which will be used to bin the spike trains as inverse time scalar.
- **t\_stop** (*Quantity scalar*) The desired time for the end of the last bin as time scalar. It will be the maximum stop time of all spike trains if None is passed.

**Returns** A dictionary (with the same indices as trains) of lists of spike train counts and the bin borders.

Return type dict, Quantity 1D with time units

## concatenate\_spike\_trains (trains)

Concatenates spike trains.

**Parameters trains** (*sequence*) – neo.core.SpikeTrain objects to concatenate.

**Returns** A spike train consisting of the concatenated spike trains. The spikes will be in the order of the given spike trains and t\_start and t\_stop will be set to the minimum and maximum value

Return type neo.core.SpikeTrain

#### extract\_spikes (train, signals, length, align\_time)

Extract spikes with waveforms from analog signals using a spike train. Spikes that are too close to the beginning or end of the shortest signal to be fully extracted are ignored.

## **Parameters**

- train (neo.core.SpikeTrain) The spike times.
- **signals** (*sequence*) A sequence of neo.core.AnalogSignal objects from which the spikes are extracted. The waveforms of the returned spikes are extracted from these signals in the same order they are given.
- **length** (*Quantity scalar*) The length of the waveform to extract as time scalar.
- align\_time (*Quantity scalar*) The alignment time of the spike times as time scalar. This is the time delta from the start of the extracted waveform to the exact time of the spike.

**Returns** A list of neo.core.Spike objects, one for each time point in train. All returned spikes include their waveform property.

Return type list

## maximum\_spike\_train\_interval (trains, t\_start=array(inf) \* s, t\_stop=array(-inf) \* s)

Computes the minimum starting time and maximum end time of all given spike trains. This yields an interval containing the spikes of all spike trains.

#### **Parameters**

- trains (dict) A dictionary of sequences of neo.core.SpikeTrain objects.
- **t\_start** (*Quantity scalar*) Maximum starting time to return.
- **t\_stop** (*Quantity scalar*) Minimum end time to return.

**Returns** Minimum t\_start time and maximum t\_stop time as time scalars.

**Return type** Quantity scalar, Quantity scalar

## minimum\_spike\_train\_interval (trains, t\_start=array(-inf) \* s, t\_stop=array(inf) \* s)

Computes the maximum starting time and minimum end time that all given spike trains share. This yields the shortest interval shared by all spike trains.

#### **Parameters**

- trains (dict) A dictionary of sequences of neo.core.SpikeTrain objects.
- **t\_start** Minimal starting time to return as time scalar.
- **t\_stop** Maximum end time to return as time scalar.

**Returns** Maximum shared t\_start time and minimum shared t\_stop time as time scalars.

Return type Quantity scalar, Quantity scalar

### remove\_from\_hierarchy (obj, remove\_half\_orphans=True)

Removes a Neo object from the hierarchy it is embedded in. Mostly downward links are removed (except for possible links in neo.core.Spike or neo.core.SpikeTrain objects). For example, when obj is a neo.core.Segment, the link from its parent neo.core.Block will be severed. Also, all links to the segment from its spikes and spike trains will be severed.

#### **Parameters**

- **obj** (*Neo object*) The object to be removed.
- remove\_half\_orphans (bool) When True, neo.core.Spike and neo.core.SpikeTrain belonging to a neo.core.Segment or neo.core.Unit removed by this function will be removed from the hierarchy as well, even if they are still linked from a neo.core.Unit or neo.core.Segment, respectively. In this case, their links to the hierarchy defined by obj will be kept intact.

## 5.2 Subpackages

## 5.2.1 spykeutils.plot package

This package contains various plotting functions for neo objects. The plots are created using guiqwt - if it is not installed, this package can not be used.

```
raster(*args, **kwargs)
```

Create a new plotting window with a rasterplot of spiketrains.

#### **Parameters**

- trains (dict) Dictionary of spike trains indexed by a Neo object (Unit or Segment).
- time unit (*Quantity*) Unit of X-Axis.
- show\_lines (bool) Determines if a horizontal line will be shown for each spike train.
- events (sequence) A sequence of neo Event objects that will be marked on the plot.

```
cross_correlogram(*args, **kwargs)
```

Create (cross-)correlograms from a dictionary of spike train lists for different units.

#### **Parameters**

- trains (dict) Dictionary of neo.core.SpikeTrain lists.
- **bin\_size** (*Quantity scalar*) Bin size (time).
- max\_lag (*Quantity scalar*) Maximum time lag for which spikes are considered (end time of calculated correlogram).
- **border\_correction** (*bool*) Apply correction for less data at higher timelags.
- time\_unit (Quantity) Unit of X-Axis.
- **progress** (spykeutils.progress\_indicator.ProgressIndicator) **Set this** parameter to report progress.

```
isi(*args, **kwargs)
```

Create a plot dialog with an interspike interval histogram.

#### **Parameters**

- **trains** (*dict*) Dictionary with lists of spike trains indexed by units for which to display ISI histograms
- **bin\_size** (*Quantity scalar*) Bin size (time)
- **cut\_off** End of histogram (time)
- **bar\_plot** (*bool*) If True, create a bar ISI histogram for each index in trains. Else, create a line ISI histogram.

• **time\_unit** (*Quantity*) – Unit of X-Axis.

#### psth (\*args, \*\*kwargs)

Create a peri stimulus time histogram.

The peri stimulus time histogram gives an estimate of the instantaneous rate.

#### **Parameters**

- trains (dict) A dictionary of neo.core.SpikeTrain lists.
- events (dict) A dictionary of Event objects, indexed by segment. The events will be at time 0 on the plot. If None, spike trains are used unmodified.
- **start** (*Quantity scalar*) The desired time for the start of the first bin. It will be recalculated if there are spike trains which start later than this time. This parameter can be negative (which could be useful when aligning on events).
- **stop** (*Quantity scalar*) The desired time for the end of the last bin. It will be recalculated if there are spike trains which end earlier than this time.
- **bin\_size** (*Quantity scalar*) The bin size for the histogram.
- rate\_correction (bool) Determines if a rates (True) or counts (False) are shown.
- **bar\_plot** (*bool*) Determines if a bar plot (True) or a line plot (False) will be created. In case of a bar plot, one plot for each index in trains will be created.
- time\_unit (Quantity) Unit of X-Axis.
- **progress** (spykeutils.progress\_indicator.ProgressIndicator) **Set this** parameter to report progress.

```
sde (*args, **kwargs)
```

Create a spike density estimation plot.

The spike density estimations give an estimate of the instantaneous rate. Optionally finds optimal kernel size for given data.

#### **Parameters**

- trains (dict) A dictionary of neo.core.SpikeTrain lists.
- events (dict) A dictionary (with the same indices as trains) of Event objects or lists of Event objects. In case of lists, the first event in the list will be used for alignment. The events will be at time 0 on the plot. If None, spike trains will are used unmodified.
- **start** (*Quantity scalar*) The desired time for the start of the first bin. It will be recalculated if there are spike trains which start later than this time. This parameter can be negative (which could be useful when aligning on events).
- **stop** (*Quantity scalar*) The desired time for the end of the last bin. It will be recalculated if there are spike trains which end earlier than this time.
- **kernel\_size** (*Quantity scalar*) A uniform kernel size for all spike trains. Only used if optimization of kernel sizes is not used (i.e. optimize\_steps is 0).
- **optimize\_steps** (*int*) The number of different kernel sizes tried between minimum\_kernel and maximum\_kernel. If 0, kernel\_size will be used.
- minimum\_kernel (Quantity scalar) The minimum kernel size to try in optimization.
- maximum\_kernel (Quantity scalar) The maximum kernel size to try in optimization.

- **kernel\_function** The kernel function to use, should accept two parameters: A ndarray of distances and a kernel size. The total area under the kernel function sould be 1. By default, a Gaussian kernel is used. Automatic optimization assumes a Gaussian kernel and will likely not produce optimal results for different kernels.
- time\_unit (Quantity) Unit of X-Axis.
- **progress** (spykeutils.progress\_indicator.ProgressIndicator) Set this parameter to report progress.

## signals (\*args, \*\*kwargs)

Create a plot from a list of analog signals.

#### **Parameters**

- signals (list) The list of neo.core. AnalogSignal objects to plot.
- events (sequence) A list of Event objects to be included in the plot.
- **epochs** (*sequence*) A list of Epoch objects to be included in the plot.
- spike\_trains (*list*) A list of neo.core.SpikeTrain objects to be included in the plot. The unit property (if it exists) is used for color and legend entries.
- **spikes** (*list*) A list neo.core.Spike objects to be included in the plot. The unit property (if it exists) is used for color and legend entries.
- **show\_waveforms** (*bool*) Determines if spikes from neo.core.Spike and neo.core.SpikeTrain objects are shown as waveforms (if available) or vertical lines.
- **use\_subplots** (*bool*) Determines if a separate subplot for is created each signal.
- **subplot\_names** (*bool*) Only valid if use\_subplots is True. Determines if signal (or channel) names are shown for subplots.
- **time\_unit** (*Quantity*) The unit of the x axis.
- **progress** (spykeutils.progress\_indicator.ProgressIndicator) Set this parameter to report progress.

## spike\_amplitude\_histogram(\*args, \*\*kwargs)

Create a spike amplitude histogram.

This plot is useful to assess the drift in spike amplitude over a longer recording. It shows histograms (one for each *trains* entry, e.g. segment) of maximum and minimum spike amplitudes.

#### **Parameters**

- **trains** (*list*) A list of lists of neo.core.SpikeTrain objects. Each entry of the outer list will be one point on the x-axis (they could correspond to segments), all amplitude occurences of spikes contained in the inner list will be added up.
- **num\_bins** (*int*) Number of bins for the histograms.
- uniform\_y\_scale (bool) If True, the histogram for each channel will use the same bins. Otherwise, the minimum bin range is computed separately for each channel.
- **x\_unit** (*Quantity*) Unit of Y-Axis.
- **progress** (spykeutils.progress\_indicator.ProgressIndicator) **Set this** parameter to report progress.

## Returns

#### spikes (\*args, \*\*kwargs)

Create a plot dialog with spike waveforms.

#### **Parameters**

- **spikes** (*dict*) A dictionary of spike lists.
- axes\_style (int) Plotting mode. The following values are possible:
  - 1: Show each channel in a seperate plot, split vertically.
  - 2: Show each channel in a separate plot, split horizontally.
  - 3: Show each key of spikes in a separate plot, channels are split vertically.
  - 4: Show each key of spikes in a separate plot, channels are split horizontally.
  - 5: Show all channels in the same plot, split vertically.
  - 6: Show all channels in the same plot, split horizontally.
- anti\_alias (bool) Determines whether an antialiased plot is created.
- time\_unit (Quantity) Unit of X-Axis.
- **progress**(spykeutils.progress\_indicator.ProgressIndicator) Set this parameter to report progress.

## dialog Module

Contains a helper class for creating windows containing guiqut plots.

```
class PlotDialog (wintitle='Plot window', major_grid=True, minor_grid=False, toolbar=False, par-
ent=None, panels=None, min_plot_width=100, min_plot_height=75)
Bases: QDialog, PlotManager
```

Implements a dialog to which an arbitrary number of plots can be added.

This class implements a *QDialog* with a number of plots on it. The axes of the plots can be arbitrarily synchronized and option checkboxes can be added which provide callbacks when the checkbox state changes.

#### **Parameters**

- wintitle (str) Title of the window.
- major\_grid (bool) Show major grid in plots.
- minor\_grid (bool) Show minor grid in plots.
- **toolbar** (*bool*) Show toolbar.
- parent Parent window.
- panels A list of guigwt panels to be added to the window.
- min\_plot\_width (int) Default minimum width for plots.
- min\_plot\_height (int) Default minimum height for plots.

```
add_color_legend (legend, show_option=None)
```

Create a legend on the right of the plots with colors and names.

#### **Parameters**

- **legend** (*sequence*) List of (color, text) tuples, where *color* is a Qt color name (e.g. '#ff0000') and *text* is the corresponding text to display in the legend.
- **show\_option** (*bool*) Determines whether a toggle for the legend will be shown (if the parameter is not None) and if the legend is visible initially (True/False).

add\_custom\_curve\_tools (antialiasing=True, activate\_zoom=True, signal\_stats=False)
Adds typically needed curve tools to the window.

#### **Parameters**

- antialiasing (bool) Determines if the antialiasing tool is added.
- activate\_zoom (bool) Determines if the zoom tool is activated initially (otherwise, the selection tool will be activated).
- **signal\_stats** (*bool*) Determines if the signal stats tool is available.

#### add\_custom\_image\_tools (activate\_zoom=True)

Adds typically needed image tools to the window.

## add\_custom\_label (legend\_string)

Add a label on the right of the plots

**Parameters legend\_string** (*str*) – An arbitrary string (which can contain newlines) to display on the right of the plots

## add\_legend\_option (legends, active)

Create a user option to show or hide a list of legend objects.

#### **Parameters**

- **legends** (*sequence*) The legend objects affected by the option.
- active (bool) Determines whether the legends will be visible initially.

## add\_option (name, change\_callback, active=False)

Add an option (using a checkbox) to the window.

#### **Parameters**

- **name** (*str*) The name of the option.
- **change\_callback** (*func*) A function accepting the new state as a parameter. The function will be called whenever the state of the option changes.
- active (bool) Determines if the option is activated initially.

Adds a guiqwt plot to the window.

#### **Parameters**

- **plot\_widget** (*guiqwt plot widget*) The plot to add.
- **plot\_id** (*int*) The id of the new plot.
- **row** (*int*) The row of the new plot. If this is -1, the new plot will be added in a new row (if *column* is 0) or in the last row.
- **column** (*int*) The column of the new plot.
- min\_plot\_width (int) The minimum width of this plot. If None, the default minimum width for this dialog is used.
- max\_plot\_height (int) The minimum height of this plot. If None, the default minimum height for this dialog is used.

```
add_unit_color (color, name='Unit color:')
```

Create a small legend on top of the window with only one entry.

#### **Parameters**

- **color** (*str*) A Qt color name (e.g. '#ff0000')
- name (str) The name of the legend item. It will be displayed on the left of the color.

### add\_x\_synchronization\_option(active, ids=None)

Offer an option for X axes synchronization. This method should be called after show(), so that a proper initial synchronization can be performed.

#### **Parameters**

- active (bool) Determines whether the axes are synchronized initially.
- ids (sequence) List of plot ids to synchronize.

#### add\_y\_synchronization\_option (active, ids=None)

Offer an option for Y axes synchronization. This method should be called after show(), so that a proper initial synchronization can be performed.

#### **Parameters**

- active (bool) Determines whether the axes are synchronized initially
- ids (sequence) List of plot ids to synchronize.

#### replace\_colors (replace\_list)

Replace colors of items in all plots.

This can be useful when changing the background color to black and black items should be drawn in white: replace\_colors([('#000000', '#fffffff']))

**Parameters replace\_list** (*list*) – A list of tuples of Qt color names. The first color in each tuple is replaced by the second color.

## set\_background\_color(color)

Set the background color for all plots.

**Parameters color** (*str*) – A Qt color name (e.g. '#ff0000')

```
set_plot_title(plot, title)
```

Set the title of a guiqwt plot and use the same font as for the rest of the window.

## **Parameters**

- **plot** The plot for which the title is set.
- **title** (*str*) The new title of the plot.

## helper Module

This module contains some utility functions that are usefult in plot creation.

## add\_epochs (plot, epochs, units=None)

Add Epoch markers to a guiqwt plot.

## **Parameters**

- plot (guiqwt.baseplot.BasePlot) The plot object.
- epochs (sequence) The epochs (neo neo. Epoch objects).
- units The x-scale of the plot. If this is None, the time unit of the events will be use.

#### add events (plot, events, units=None)

Add Event markers to a guiqwt plot.

#### **Parameters**

- plot (guiqwt.baseplot.BasePlot) The plot object.
- events (sequence) The events (neo neo. Event objects).
- units (Quantity) The x-scale of the plot. If this is None, the time unit of the events will be use.

add\_spikes (plot, train, color='k', spike\_width=1, spike\_height=20000, y\_offset=0, name='', units=None)
Add all spikes from a spike train to a guiqwt plot as vertical lines.

#### **Parameters**

- plot (quiqwt.baseplot.BasePlot) The plot object.
- train (neo.core.SpikeTrain) A spike train with the spike times to show.
- **color** (*str*) The color for the spikes.
- **spike\_width** (*int*) The width of the shown spikes in pixels.
- **spike\_height** (*int*) The height of the shown spikes in pixels.
- **y\_offset** (*float*) An offset for the drawing position on the y-axis.
- name (*str*) The name of the spike train.
- units (Quantity) The x-scale of the plot. If this is None, the time unit of the events will be use.

**Returns** The plot item added for the spike train

## get\_color (entity\_id)

Return a color for an int.

## get\_object\_color (unit)

Return a color for a Neo object, based on the 'unique\_id' annotation. If the annotation is not present, return a color based on the hash of the object.

## make\_window\_legend (win, objects, show\_option=None)

Create a legend in a PlotDialog for a given sequence of neo objects.

#### **Parameters**

- win (spykeutils.plot.dialogs.PlotDialog) The window where the legend will be added.
- **objects** (sequence) A list of neo objects which will be included in the legend.
- **show\_option** (*bool*) Determines whether a toggle for the legend will be shown (if the parameter is not None) and if the legend is visible initially (True/False).

## set\_color\_scheme (colors)

Set the color scheme used in plots.

**Parameters colors** (*sequence*) – A list of strings with HTML-style color codes (e.g. ' #fffffff' for white). If this is None or empty, the default color scheme will be set.

#### guiqwt\_tools Module

Additional guigwt tools to facilitate plot navigation.

```
class HelpTool (manager, toolbar_id=<MagicMock name='mock.DefaultToolbarID' id='111561424'>)
    Bases: CommandTool
```

A help tool that includes a message what a single middle click does, otherwise identical to the guiqwt tool with the same name.

```
\verb"activate_command" (plot, checked")
```

Activate tool

```
class HomeTool (manager, toolbar_id=<MagicMock name='mock.DefaultToolbarID' id='111561424'>)
```

Bases: CommandTool

A command to show all elements in the plot (same as pressing the middle mouse button).

```
activate_command(plot, checked)
```

Activate that command!

#### class PanTool

Bases: InteractiveTool

Allows panning with the left mouse button.

## 5.2.2 plugin Package

This package provides support for writing plugins for Spyke Viewer. It belongs to *spykeutils* so that plugins can be executed in an evironment where the *spykeviewer* package and its dependencies are not installed (e.g. servers).

spykeutils installs a script named "spykeplugin" that can be used to start plugins directly from the command line, supplying selection and plugin parameter information. It is also the default script that Spyke Viewer uses when starting plugins remotely. If you want to implement your own script for starting plugins remotely, e.g. on a server, you should conform to the interface of this script.

#### analysis\_plugin Module

#### class AnalysisPlugin

```
Bases: spykeutils.plugin.gui_data.DataSet
```

Base class for Analysis plugins. Inherit this class to create a plugin.

The two most important methods are <code>get\_name()</code> and <code>start()</code>. Both should be overridden by every plugin. The class also has functionality for GUI configuration and saving/restoring analysis results.

The GUI configuration uses guidata. Because *AnalysisPlugin* inherits from *DataSet*, configuration options can easily be added directly to the class definition. For example, the following code creates an analysis that has two configuration options which are used in the start() method to print to the console:

```
from spykeutils.plugin import analysis_plugin, gui_data

class SamplePlugin(analysis_plugin.AnalysisPlugin):
    some_time = gui_data.FloatItem('Some time', default=2.0, unit='ms')
    print_more = gui_data.BoolItem('Print additional info', default=True)

def start(self, current, selections):
    print 'The selected time is', self.some_time, 'milliseconds.'
```

```
if self.print_more:
    print 'This is important additional information!'
```

The class attribute data\_dir contains a base directory for saving and loading data. It is set by Spyke Viewer to the directory specified in the settings. When using an AnalysisPlugin without Spyke Viewer, the default value is an empty string (so the current directory will be used) and the attribute can be set to an arbitrary directory.

#### configure()

Configure the analysis. Override if a different or additional configuration apart from guidata is needed.

#### get\_name()

Return the name of an analysis. Override to specify analysis name.

**Returns** The name of the plugin.

Return type str

#### get\_parameters()

Return a dictionary of the configuration that can be read with deserialize\_parameters(). Override both if non-guidata attributes need to be serialized or if some guidata parameters should not be serialized (e.g. they only affect the visual presentation).

**Returns** A dictionary of all configuration parameters.

#### Return type dict

load (name, selections, params=None, consider\_guiparams=True)

Return the most recent HDF5 file for a certain parameter configuration. If no such file exists, return None. This function works with the files created by save().

#### **Parameters**

- name (str) The name of the results to load.
- **selections** (*sequence*) A list of DataProvider objects that are relevant for the analysis results.
- **params** (*dict*) A dictionary, indexed by strings (which should be valid as python identifiers), with parameters apart from GUI configuration used to obtain the results. All keys have to be integers, floats, strings or lists of these types.
- **consider\_guiparams** (*bool*) Determines if the guidata parameters of the class should be considered if they exist in the HDF5 file. This should be set to False if <code>save()</code> is used with <code>save\_guiparams</code> set to <code>False</code>.

**Returns** An open PyTables file object ready to be used to read data. Afterwards, the file has to be closed by calling the tables.File.close() method. If no appropriate file exists, None is returned.

```
Return type tables.File
```

 ${\tt save}\ (name,\ selections,\ params{=}None,\ save\_guiparams{=}True)$ 

Return a HDF5 file object with parameters already stored. Save analysis results to this file.

#### **Parameters**

- name (*str*) The name of the results to save. A folder with this name will be used (and created if necessary) to store the analysis result files.
- selections (sequence) A list of DataProvider objects that are relevant for the analysis results.

- params (dict) A dictionary, indexed by strings (which should be valid as python identifiers), with parameters apart from GUI configuration used to obtain the results. All keys have to be integers, floats, strings or lists of these types.
- save\_guiparams (*bool*) Determines if the guidata parameters of the class should be saved in the file.

**Returns** An open PyTables file object ready to be used to store data. Afterwards, the file has to be closed by calling the tables.File.close() method.

Return type tables.File

### set\_parameters (parameters)

Load configuration from a dictionary that has been created by serialize\_parameters(). Parameters that are not part of the guidata attributes of the plugin are ignored. Override if non-guidata attributes need to be serialized.

**Parameters** parameters (*dict*) – A dictionary of all configuration parameters.

start (current, selections)

Entry point for processing. Override with analysis code.

#### **Parameters**

- current (spykeviewer.plugin\_framework.data\_provider.DataProvider) This data provider is used if the analysis should be performed on the data currently selected in the GUI.
- **selections** (*list*) This parameter contains all saved selections. It is used if an analysis needs multiple data sets.

## data\_provider Module

## class DataProvider (name, progress)

Bases: object

Defines all methods that should be implemented by a selection/data provider class.

A *DataProvider* encapsulates access to a selection of data. It can be used by plugins to access data currently selected in the GUI or in saved selections. It also contains an attribute *progress*, a spykeutils.progress\_indicator.ProgressIndicator that can be used to report the progress of an operation (and is used by methods of this class if they can lead to processing times of half a second or more).

This class serves as an abstract base class and should not be instantiated.

## analog\_signal\_arrays()

Return a list of neo.core.AnalogSignalArray objects.

## analog\_signal\_arrays\_by\_channelgroup()

Return a dictionary (indexed by RecordingChannelGroup) of lists of neo.core.AnalogSignalArray objects.

If analog signals arrays not attached to a RecordingChannel are selected, their dictionary key will be DataProvider.no\_channelgroup.

## analog\_signal\_arrays\_by\_channelgroup\_and\_segment()

Return a dictionary (indexed by RecordingChannelGroup) of dictionaries (indexed by Segment) of neo.core.AnalogSignalArray objects.

If there are multiple analog signals in one RecordingChannel for the same Segment, only the first will be contained in the returned dictionary. If analog signal arrays not attached to a Segment or

RecordingChannelGroup are selected, their dictionary key will be DataProvider.no\_segment or DataProvider.no\_channelgroup, respectively.

## analog\_signal\_arrays\_by\_segment()

Return a dictionary (indexed by Segment) of lists of neo.core.AnalogSignalArray objects.

If analog signals arrays not attached to a Segment are selected, their dictionary key will be DataProvider.no\_segment.

#### analog\_signal\_arrays\_by\_segment\_and\_channelgroup()

Return a dictionary (indexed by RecordingChannelGroup) of dictionaries (indexed by Segment) of neo.core.AnalogSignalArray objects.

If there are multiple analog signals in one RecordingChannel for the same Segment, only the first will be contained in the returned dictionary. If analog signal arrays not attached to a Segment or RecordingChannelGroup are selected, their dictionary key will be DataProvider.no\_segment or DataProvider.no\_channelgroup, respectively.

### analog\_signals (conversion\_mode=1)

Return a list of neo.core.AnalogSignal objects.

**Parameters conversion\_mode** (*int*) – Determines what signals are returned:

- 1. AnalogSignal objects only
- 2. AnalogSignal objects extracted from AnalogSignalArrays only
- 3. Both AnalogSignal objects and extracted AnalogSignalArrays

## analog\_signals\_by\_channel (conversion\_mode=1)

Return a dictionary (indexed by RecordingChannel) of lists of neo.core.AnalogSignal objects.

If analog signals not attached to a RecordingChannel are selected, their dictionary key will be DataProvider.no\_channel.

**Parameters conversion\_mode** (*int*) – Determines what signals are returned:

- 1. AnalogSignal objects only
- 2. AnalogSignal objects extracted from AnalogSignalArrays only
- 3. Both AnalogSignal objects and extracted AnalogSignalArrays

## analog\_signals\_by\_channel\_and\_segment (conversion\_mode=1)

Return a dictionary (indexed by RecordingChannel) of dictionaries (indexed by Segment) of neo.core.AnalogSignal lists.

If analog signals not attached to a Segment or RecordingChannel are selected, their dictionary key will be DataProvider.no segment or DataProvider.no channel, respectively.

**Parameters conversion\_mode** (*int*) – Determines what signals are returned:

- 1. AnalogSignal objects only
- 2. AnalogSignal objects extracted from AnalogSignalArrays only
- 3. Both AnalogSignal objects and extracted AnalogSignalArrays

#### analog\_signals\_by\_segment (conversion\_mode=1)

Return a dictionary (indexed by Segment) of lists of neo.core.AnalogSignal objects.

If analog signals not attached to a Segment are selected, their dictionary key will be DataProvider.no\_segment.

**Parameters conversion mode** (*int*) – Determines what signals are returned:

- 1. AnalogSignal objects only
- 2. AnalogSignal objects extracted from AnalogSignalArrays only
- 3. Both AnalogSignal objects and extracted AnalogSignalArrays

## analog\_signals\_by\_segment\_and\_channel(conversion\_mode=1)

Return a dictionary (indexed by Segment) of dictionaries (indexed by RecordingChannel) of neo.core.AnalogSignal lists.

If analog signals not attached to a Segment or RecordingChannel are selected, their dictionary key will be DataProvider.no\_segment or DataProvider.no\_channel, respectively.

#### **Parameters conversion\_mode** (*int*) – Determines what signals are returned:

- 1. AnalogSignal objects only
- 2. AnalogSignal objects extracted from AnalogSignalArrays only
- 3. Both AnalogSignal objects and extracted AnalogSignalArrays

#### blocks()

Return a list of selected Block objects.

The returned objects will contain all regular references, not just to selected objects.

#### data dict()

Return a dictionary with all information to serialize the object.

#### epoch\_arrays()

Return a dictionary (indexed by Segment) of lists of EpochArray objects.

### epochs (include\_array\_epochs=True)

Return a dictionary (indexed by Segment) of lists of Epoch objects.

**Parameters include\_array\_epochs** (*bool*) – Determines if EpochArray objects should be converted to Epoch objects and included in the returned list.

## event\_arrays()

Return a dictionary (indexed by Segment) of lists of EventArray objects.

#### events (include\_array\_events=True)

Return a dictionary (indexed by Segment) of lists of Event objects.

**Parameters include\_array\_events** (*bool*) – Determines if EventArray objects should be converted to Event objects and included in the returned list.

## classmethod from\_data (data, progress=None)

Create a new DataProvider object from a dictionary. This method is mostly for internal use.

The respective type of *DataProvider* (e.g. spykeviewer.plugin\_framework.data\_provider\_neo.DataProv has to be imported in the environment where this function is called.

#### **Parameters**

- **data** (*dict*) A dictionary containing data from a *DataProvider* object, as returned by data\_dict().
- **progress** (*ProgressIndicator*) The object where loading progress will be indicated.

### labeled\_epochs (label, include\_array\_epochs=True)

Return a dictionary (indexed by Segment) of lists of Epoch objects with the given label.

#### **Parameters**

• label (str) – The name of the Epoch objects to be returnded

• **include\_array\_epochs** (*bool*) – Determines if EpochArray objects should be converted to Epoch objects and included in the returned list.

### labeled\_events (label, include\_array\_events=True)

Return a dictionary (indexed by Segment) of lists of Event objects with the given label.

#### **Parameters**

- label (str) The name of the Event objects to be returnded
- **include\_array\_events** (*bool*) Determines if EventArray objects should be converted to Event objects and included in the returned list.

#### recording\_channel\_groups()

Return a list of selected RecordingChannelGroup objects.

The returned objects will contain all regular references, not just to selected objects.

#### recording\_channels()

Return a list of selected RecordingChannel objects.

The returned objects will contain all regular references, not just to selected objects.

## refresh\_view()

Refresh associated views of the data.

Use this method if when you change the neo hierarchy on which the selection is based (e.g. adding or removing objects). It will ensure that all current views on the data are updated, for example in Spyke Viewer.

#### segments()

Return a list of selected Segment objects.

The returned objects will contain all regular references, not just to selected objects.

## selection\_blocks()

Return a list of selected blocks.

The returned blocks will contain references to all other selected elements further down in the object hierarchy, but no references to elements which are not selected. The returned hierarchy is a copy, so changes made to it will not persist. The main purpose of this function is to provide an object hierarchy that can be saved to a neo file. It is not recommended to use it for data processing, the respective functions that return objects lower in the hierarchy are better suited for that purpose.

## spike\_trains()

Return a list of neo.core.SpikeTrain objects.

#### spike\_trains\_by\_segment()

Return a dictionary (indexed by Segment) of lists of neo.core.SpikeTrain objects.

If spike trains not attached to a Segment are selected, their dictionary key will be DataProvider.no\_segment.

## spike\_trains\_by\_segment\_and\_unit()

Return a dictionary (indexed by Unit) of dictionaries (indexed by Segment) of neo.core.SpikeTrain objects.

If there are multiple spike trains in one Segment for the same Unit, only the first will be contained in the returned dictionary. If spike trains not attached to a Unit or Segment are selected, their dictionary key will be DataProvider.no\_unit or DataProvider.no\_segment, respectively.

## spike\_trains\_by\_unit()

Return a dictionary (indexed by Unit) of lists of neo.core.SpikeTrain objects.

If spike trains not attached to a Unit are selected, their dicionary key will be DataProvider.no\_unit.

## spike\_trains\_by\_unit\_and\_segment()

Return a dictionary (indexed by Unit) of dictionaries (indexed by Segment) of neo.core.SpikeTrain objects.

If there are multiple spike trains in one Segment for the same Unit, only the first will be contained in the returned dictionary. If spike trains not attached to a Unit or Segment are selected, their dictionary key will be DataProvider.no\_unit or DataProvider.no\_segment, respectively.

#### spikes()

Return a list of neo.core.Spike objects.

#### spikes\_by\_segment()

Return a dictionary (indexed by Segment) of lists of neo.core.Spike objects.

If spikes not attached to a Segment are selected, their dictionary key will be DataProvider.no\_segment.

#### spikes\_by\_segment\_and\_unit()

Return a dictionary (indexed by Segment) of dictionaries (indexed by Unit) of lists of neo.core.Spike lists.

If spikes not attached to a Unit or Segment are selected, their dictionary key will be DataProvider.no\_unit or DataProvider.no\_segment, respectively.

#### spikes\_by\_unit()

Return a dictionary (indexed by Unit) of lists of neo.core.Spike objects.

If spikes not attached to a Unit are selected, their dicionary key will be DataProvider.no unit.

## spikes\_by\_unit\_and\_segment()

Return a dictionary (indexed by Unit) of dictionaries (indexed by Segment) of neo.core.Spike lists.

If there are multiple spikes in one Segment for the same Unit, only the first will be contained in the returned dictionary. If spikes not attached to a Unit or Segment are selected, their dictionary key will be DataProvider.no\_unit or DataProvider.no\_segment, respectively.

#### units()

Return a list of selected Unit objects.

The returned objects will contain all regular references, not just to selected objects.

### gui\_data Module

This module gives access to all members of guidata.dataset.dataitems and guidata.dataset.datatypes. If guidata cannot be imported, the module offers suitable dummy objects instead (e.g. for use on a server).

## **CHANGELOG**

## 6.1 Version 0.3.0

- · Added implementations for various spike train metrics.
- Added generation functions for poisson spike trains
- Added tools module with various utility functions, e.g. binning spike trains or removing objects from Neo hierarchies.
- · Added explained variance function to spike sorting quality assessment.
- Improved legends for plots involving colored lines.
- Plots now have a minimum size and scroll bars appear if the plots would become too small.
- Renamed plot.ISI to plot.isi for consistency

## 6.2 Version 0.2.1

- Added "Home" and "Pan" tools for plots (useful when no middle mouse button is available).
- Changed default grid in plots to show only major grid.
- · Added a method to DataProvider for refreshing views after object hierarchy changed.
- New parameter for DataProvider AnalogSignal methods: AnalogSignalArrays can be automatically converted and returned.
- Significantly improved speed of spike density estimation and optimal kernel size calculation.
- Spike sorting quality assessment using gaussian clusters is now possible without prewhitening spikes or providing prewhitened means.
- Renamed "spyke-plugin" script to "spykeplugin"

## 6.3 Version 0.2.0

Initial documented public release.

**CHAPTER SEVEN** 

# **ACKNOWLEDGEMENTS**

Spyke Viewer was created by Robert Pröpper  $^1$ , supported by the Research Training Group GRK 1589/1. Jan Gosmann  $^2$  contributed and tested the spike train metric implementations.

<sup>&</sup>lt;sup>1</sup> Neural Information Processing Group, TU Berlin
<sup>2</sup> Bernstein Center for Computational Neuroscience, Berlin

**CHAPTER** 

**EIGHT** 

# **INDICES AND TABLES**

- genindex
- modindex
- search

## **PYTHON MODULE INDEX**

```
S
spykeutils,??
spykeutils.conversions,??
spykeutils.correlations,??
spykeutils.plot, ??
spykeutils.plot.analog_signals,??
spykeutils.plot.correlogram, ??
spykeutils.plot.dialog, ??
spykeutils.plot.guiqwt_tools,??
spykeutils.plot.helper,??
spykeutils.plot.interspike_intervals,
spykeutils.plot.peri_stimulus_histogram,
spykeutils.plot.rasterplot,??
spykeutils.plot.sde, ??
spykeutils.plot.spike_amp_hist,??
spykeutils.plot.spike_waveforms,??
spykeutils.plugin, ??
spykeutils.plugin.analysis_plugin,??
spykeutils.plugin.data_provider,??
spykeutils.plugin.gui data, ??
spykeutils.progress_indicator,??
spykeutils.rate_estimation,??
spykeutils.signal_processing,??
spykeutils.sorting_quality_assesment,
spykeutils.spike_train_generation,??
spykeutils.spike_train_metrics,??
spykeutils.stationarity,??
spykeutils.tools,??
```